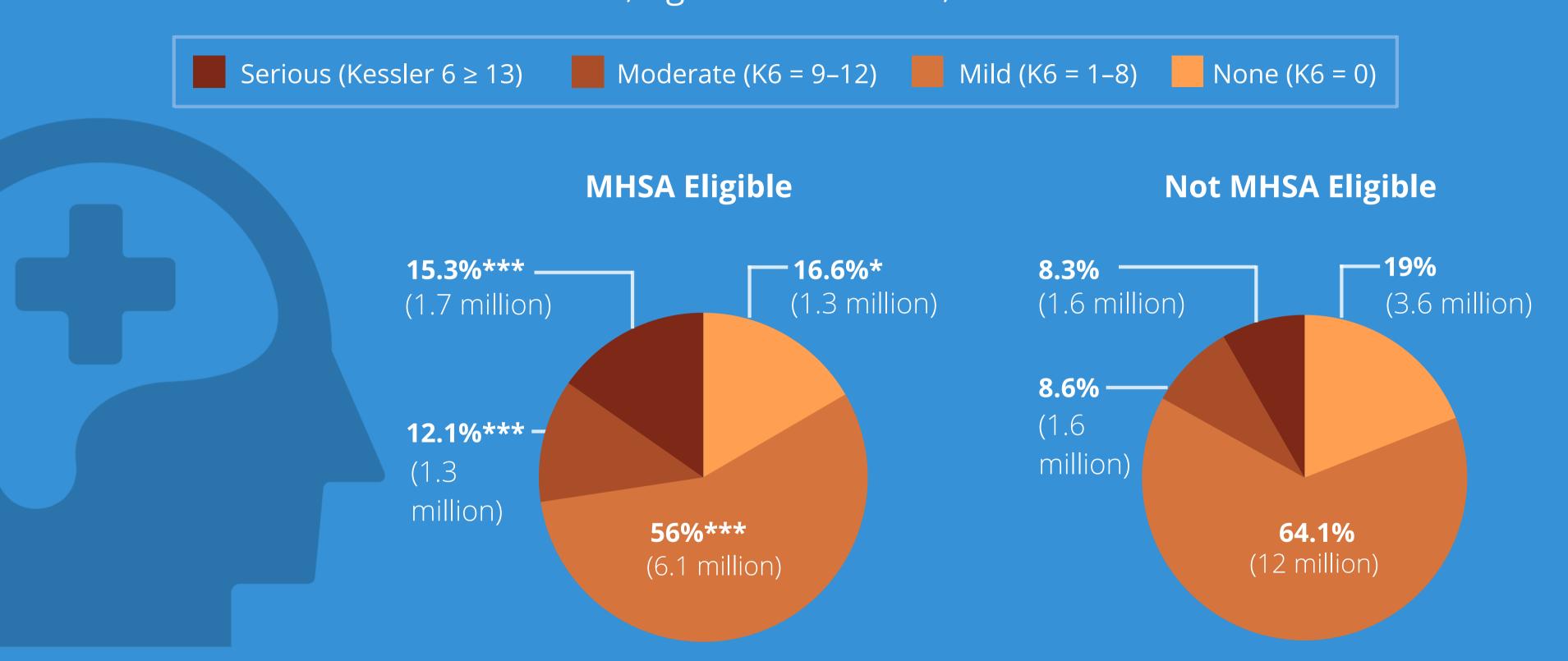
Psychological Distress Among Californians, by Mental Health Services Act Eligibility (MHSA) Adults, Ages 18 and Older, 2018

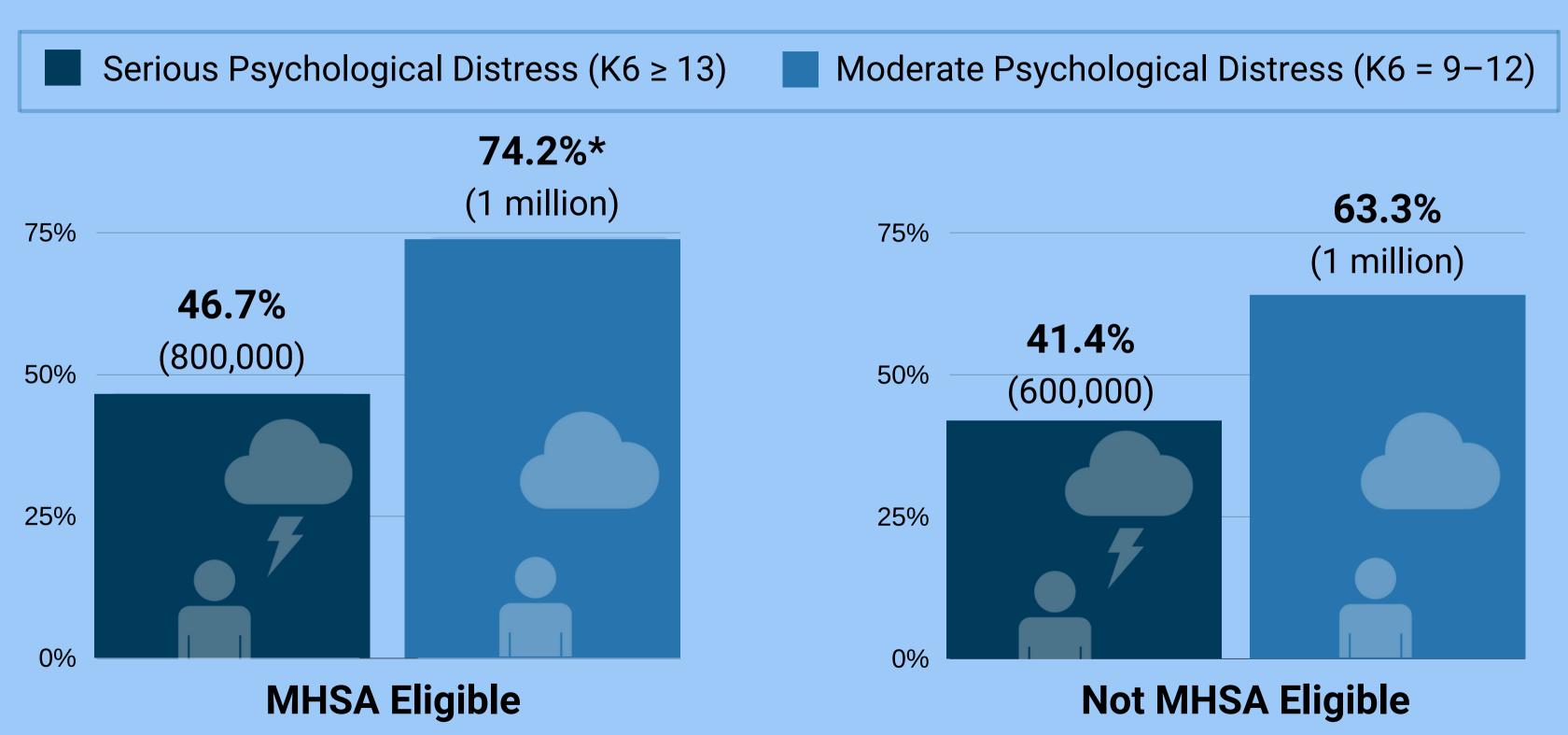


Difference between MHSA eligibility groups for each distress category is statistically significant at *p < .05; **p < .01 (not used in this chart); ***p < .001 NOTE: The Kessler 6 (K6) scale measures psychological distress.

Data Source: California Health Interview Survey (CHIS), 2018

Unmet Need for Mental Health Services Past Year, California Adults Ages 18 and Older

by Level of Psychological Distress and MHSA Eligibility, 2018



Difference between MHSA eligibility groups for each distress category is statistically significant at *p < .05 Data Source: California Health Interview Survey (CHIS), 2018

Unmet Need for Mental Health Services Past Year, by Race and Ethnicity

MHSA-Eligible California Adults with Moderate Psychological Distress, Ages 18 and Older

81.2%*

Latino 600,000

77%


Asian (non-Latino) 100,000 68%

African American (non-Latino) 70,000 65%[†]

White (non-Latino) 200,000

†Reference Group: Difference from reference group is statistically significant at *p < .05

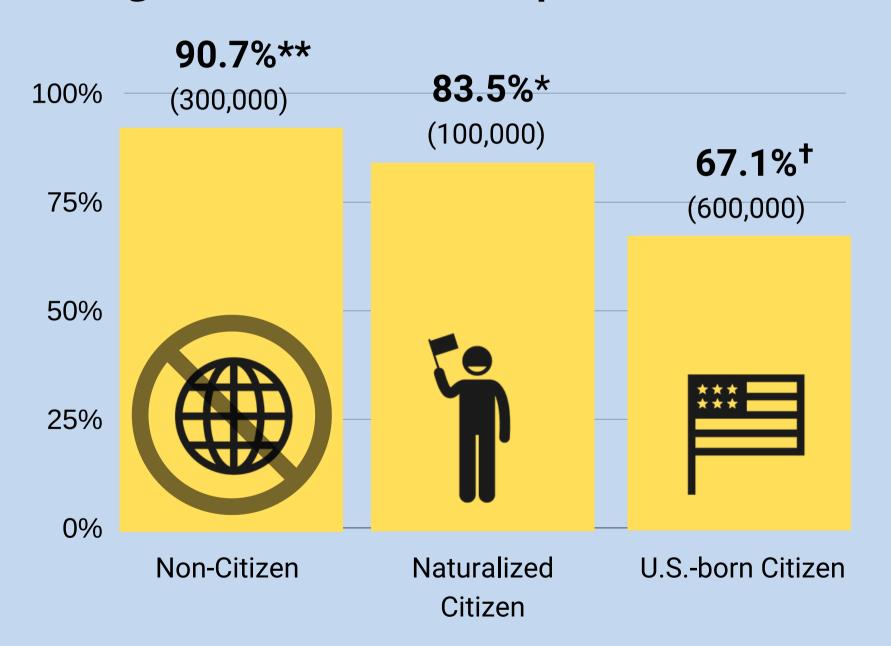
Data Source: California Health Interview Survey (CHIS), 2018



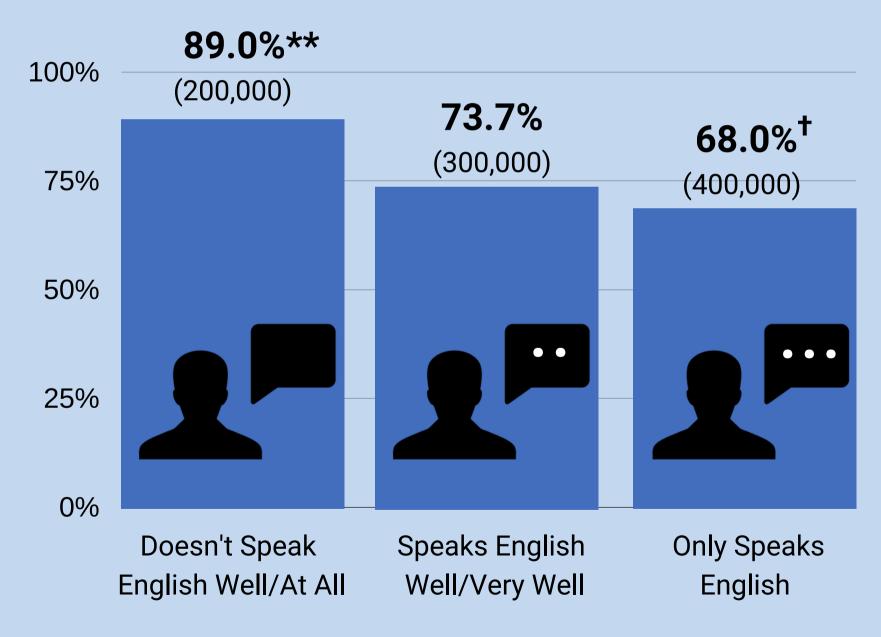
Unmet Need for Mental Health Services Past Year, by Immigration and Citizenship Status and by English Language Proficiency

MHSA-Eligible California Adults with Moderate Psychological Distress, Ages 18 and Older

Immigration and Citizenship Status



English Language Proficiency



[†]Reference Group: Difference from reference group is statistically significant at *p < .05; **p < .01

Data Source: California Health Interview Survey (CHIS), 2018